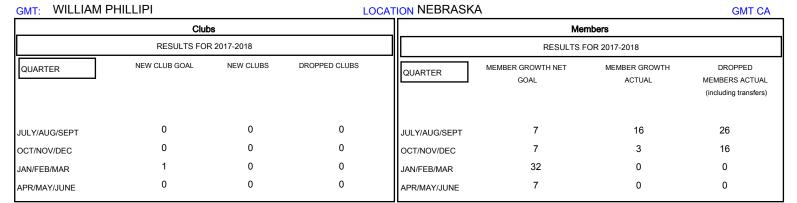
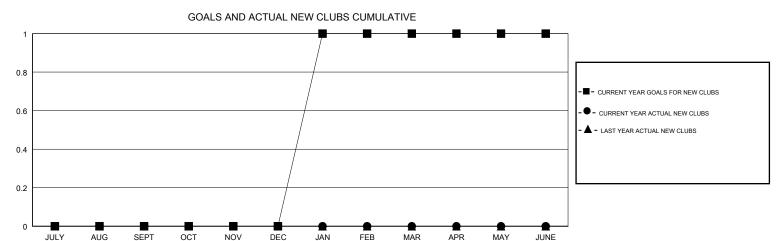


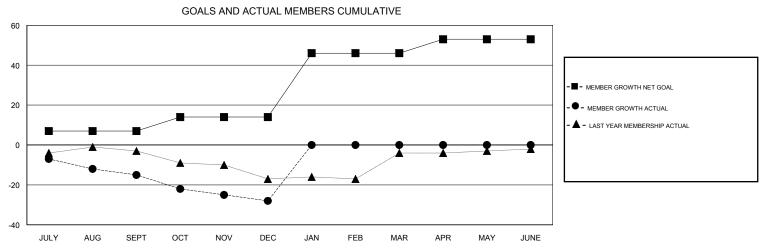
MONTHLY MEMBERSHIP PROGRESS REPORT

District 38 O

Results as of: 12/31/2017







DROPPED CLUBS: 0 DROPPED MEMBERS		7 CLUBS OF 27 ADDED 1 OR MORE NEW MEMBERS	GENDER DISTRIBUTION MALE 660 (76.21%) FEMALE 206 (23.79%) Women Percentage Fiscal Year Goal: 25%	
DECEASED	10	CLICK HERE FOR CUMULATIVE MEMBERSHIP DATA	TOTAL FAMILY UNIT MEMBERS	169
CLUB CANCELLED	0		FAMILY MEMBERS PAYING HALF	85
OTHER	32		DUES	
TOTAL	42			